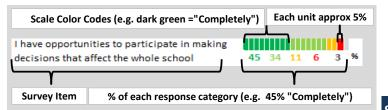
HOW TO READ THIS REPORT



RESPONSE RATE

My School's Response Rate

> 75%

- Results not reported for schools with a response rate less than 30%.
- · Response rate estimated by dividing the school's April 2016 enrollment by total number of children parents report having at the school.

SCHOOL RECOMMENDATION

How likely are parents to recommend this school, on a scale of 1 to 10?

My School's Average Score

9.3

SCHOOL COMMUNITY

My School's Score	55	NEUTRAL
-------------------	----	---------

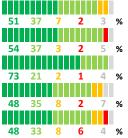
How much do you agree with the following statements about your child's school?



The office staff greets visitors warmly The support staff (custodians, clerks, cafeteria staff, security) seem to care about the students The school invites me to meetings and special school

I know what the important issues are in the school

I have opportunities to participate in making decisions that affect the whole school community



PARENT-TEACHER PARTNERSHIP

COMPLETELY

My	School	l's Score
----	--------	-----------

MOSTLY

85 **VERY STRONG**

NO RESPONSE

NOT AT ALL

How much do you agree with the following statements about your child's



SCALE:

events



A LITTLE

teacher(s) My child will be more successful as an adult because

of this teacher(s) The teacher(s) let me know what they are working

The teacher(s) contacts me personally to discuss my child (strengths, weaknesses, etc.)

The teacher(s) provides suggestions for how to support my child in school



MEASURE SCORES

• Scores are calculated by aggregating the response items in that measure, giving more weight to those reponse items that are harder to agree with.

• Because schools are compared to other schools in the district, performance may be labeled "weak" despite having a majority of positive responses to individual items.

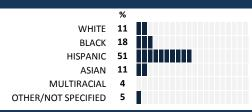
SCORE SCALE

80-100 VERY STRONG

STRONG **NEUTRAL**

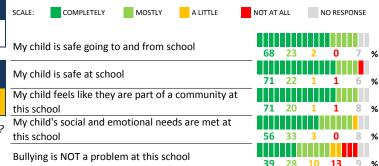
20-39 WEAK 0-19 VERY WEAK

SURVEYED PARENT RACE



SCHOOL SAFETY

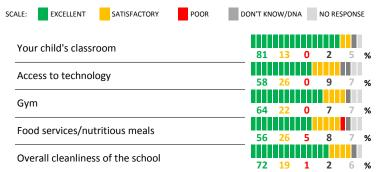
How much do you agree with the following statements about your child's school?



QUALITY OF FACILITIES

My School's Score	88	VERY STRONG
-------------------	----	-------------

How would you rate the quality of the following facilities at your school?



ADDITIONAL ITEMS

How much do you agree with the following statements?										
SCALE:	COMPLETELY	MOSTLY	A LITTLE	N	OT AT	ALL	N	O RESF	ONSE	
The school's policies and programs reflect the										
diversity of the families in the community			54	35	3	2	6	%		
Students and parents are treated fairly regardless			S							
of socia	al or cultural ba	ckground			68	21	3	0	8	%
There are many different ways I can be involved										
with th	ne school				59	28	3	2	9	%

